

Advances in Science, Technology and Engineering Systems Journal Vol. 6, No. 3, 126-130 (2021)

ASTESJ ISSN: 2415-6698

<u>www.astesj.com</u> Special Issue on Multidisciplinary Sciences and Engineering

A Novel Approach for Estimating the Service Lifetime of Transformers within Distributed Solar Photovoltaic (DSPV) Systems

Bonginkosi Allen Thango^{*}, Jacobus Andries Jordaan, Agha Francis Nnachi

Department of Electrical Engineering, Tshwane University of Technology, Emalahleni, 1034, South Africa

ARTICLE INFO

ABSTRACT

Article history: Received: 25 December, 2020 Accepted: 24 March, 2021 Online: 20 May, 2021

Keywords: Renewable energy Transformer Degree of polymerization Furan Service lifetime

The rapid transformation of the energy sector in South Africa towards renewable energy (RE) production calls for the management of assets to keep pace with the ongoing developments in a reliable manner. Aging assets, increasing energy needs and reliable supply of energy without load shedding are some of the challenges utilities are facing in South Africa. In resolving these challenge, imaginative solutions are required to maintain the installed assets and determining the viability of refurbishment, replacement or upgrading. In the current work, an extension of the author's previous work, a novel approach for estimating the service lifetime of transformers within Distributed Solar Photovoltaic (DSPV) Systems in South Africa is introduced. This experiential form has been derived by extensive experimental trials. The proposed approach is initially employed to evaluate the Degree of polymerization (DP) of cellulose insulation based on measured furan (2FAL) contents of 9 case scenarios. The calculated DP is then used to evaluate the service lifetime of these units. In efforts to authenticate the proposed approach, a comparative study is conducted against 5 other models. Finally, the proposed approach is compared with the results of the measured DP. It is observed that the proposed approach produce accurate estimates with an approximation not exceeding 1% and 2.2% from the measured DP and service lifetime respectively.

1. Introduction

Oil-immersed Distributed Solar Photovoltaic (DSPV) system transformers are commonly designed for a service lifetime of about 30 years [1], [2]. During service, the cellulose insulation degrades under the interactive effects emanating from electrical, thermal and chemical components. The mechanism of degradation of cellulose insulation (DCI) is reliant on the conditions such as harmonics, distorted load cycle and excessive heating that the transformer may be subjected to during their designed service lifetime. There are four underlying factors that elevate the DCI viz. moisture, oxygen. acid and excessive temperature. The oil-cellulose insulation system in DSPV transformers is prevalent on account of its costeffectiveness and capacity to withstand severe electrical and thermal stresses [3], [4]. Due to the costly exercise of replacing field transformers, the utility owners will keep the units in service while performing periodical online monitoring and routine testing of the insulation system. Therefore, diagnostic techniques suchlike Dissolved Gas Analysis (DGA) and Furan Analysis (FA) are increasingly being recognized as efficacious and irrefutable

*Corresponding Author: Bonginkosi Allen Thango, <u>thangotech@gmail.com</u> <u>www.astesj.com</u> https://dx.doi.org/10.25046/aj060314 procedures to evaluate the reliability of oil-cellulose insulation system.

The chemical structure of cellulose insulation is composed of strings of anhydroglucoses linked via glycosidic bonds [5] - [7]. These bonds have relatively low temperature resistance in relation to hydrocarbon bonds prevailing in DSPV transformer oil [8]. This degradation phenomenon triggers depolymerisation which leads to degraded forms of glucose as shown in Figure 1 [9]. The formation of glucose will further degrade to forge furans, water and combustible gases [9-11].

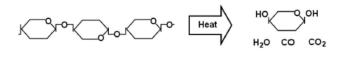


Figure 1: Thermal degradation of cellulose insulation

The generation of Furan compounds (FCs) is distinctly on the cellulose insulation and seemed to be kind of stable at elevated

temperatures reaching 140°C within the transformer oil [12]. The existence of FCs remains in oil-immersed transformers even at elevated temperatures geared towards providing a divulgence to the condition of the cellulose insulation.

The FCs 2-FAL, 5-hydroxymethyl-2-furaldehyde, 2acetylfuran, 5-methyl-2-furaldehyde, and 2-furfurolare are the most widely known in the transformer manufacturing industry. The FC 2-FAL is most widely-used in the industry relating its content to the cellulose degree of polymerization (DP) which is the number of monomeric units in the cellulose polymer [13] - [14]. Furans are a constituent of the products of degradation of the transformer cellulose insulation. During service, they are moderately dissolvable in the transformer oil. The relationship between the transformer state and the concentration of the furan content in the oil is as shown in Table below.

Status	Concentration [in ppm]
Healthy	2FAL < 0.5
Satisfactory	$0.5 \le 2FAL \le 1$
Warning	$1.1 \leq 2FAL \leq 1.5$
Poor	$1.6 \leq 2FAL \leq 2$
Extremely poor	$2FAL \ge 2.1$

In the current work, an extension of the author's previous work [14], a novel approach for estimating the service lifetime of transformers within DSPV Systems in South Africa is introduced. This experiential form has been derived by extensive experimental trials. The proposed approach is initially employed to evaluate the DP of cellulose insulation based on measured 2FAL contents on a fleet of selected case scenarios. The calculated DP is then used to evaluate the service lifetime of these units. In efforts to authenticate the proposed approach, a comparative study is conducted against 5 other models. Finally, the proposed approach is compared with the results of the measured DP. It is observed that the proposed approach produce accurate estimates with an approximation not exceeding 1% and 2.2% from the measured DP and service lifetime respectively.

2. DP Models

In this day and age, the aging condition of transformers can be established by mathematical modelling which launch the relationship between furan concentrations, DP, and transformer service lifetime.

2.1. Existing DP models

Several authors in [15] - [19] have established mathematical formulae which relate the furan concentrations and the measure of the DP of the insulation material. An illustration of this relationship based upon this methods is presented in Figure 2. A Further in [20], mathematical formulae has been developed to describe the relationship between DP and the service lifetime. In order to attain a thread that binds the furan concentrations and the DP of the cellulose insulation (CI), the DP methods are compared at different furan contents. The comparison indicate that the methods can evaluate the DP ranging from 1 to 14.

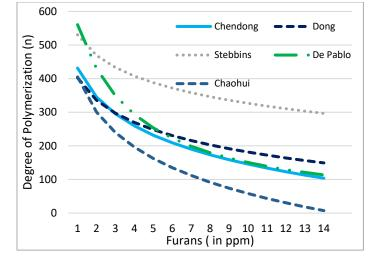


Figure 2: Correlation between the DP and Furans (2FAL)

The development, identification and behaviour of furan compounds has been described by [21], [22] and [23]. In the next sub-section a comprehensive description of the model proposed in this work is presented.

2.2. Proposed model

Based upon observational data, a fleet of mineral oil samples were analysed to develop a novel DP model for transformers serving exclusively in distributed solar photovoltaic systems. The proposed model can be applied to ascertain the DP of cellulose insulation with accuracy following 2-FAL measurement in the oil. The proposed model is as shown in Eq. (1) below.

$$DP = 763.67 - 584.23x + 398x^2 - 135.52x^3 + 17.14x^4 \quad (1)$$

Here,

x - 2-FAL

The concentration (in ppm) of the furan content 2-FAL can be easily substituted in the formulae to obtain the DP of a transformer.

2.3. Transformer Service Lifetime

The transformer age can be obtained by applying Eq. (2) and Eq. (3) below [20]. With the knowledge of the DP of the transformer, the service lifetime can be ascertained.

Service lifetime(in years) =
$$20.5 \ln \left(\frac{1100}{DP}\right)$$
 (2)

$$\% Life used = \frac{log_{10}(DP) - 2.903}{-0.006021}$$
(3)

3. Case Scenario

In this section, the 2FAL results of 9 mineral-oil immersed DSPV transformers are considered. The gas concentrations are obtained from oil samples collected from various DSPV facilities. The studied transformers range from 100kVA to 20 000 kVA as shown in Table 2.

Case	Rating (kVA)	Voltage (kV)	2FAL
А	1500	6.6/0.5	1.778
В	1500	6.6/0.5	2.377
С	100	0.525/0.4	3.00
D	150	0.525/0.4	1.601
Е	20 000	6.6/0.5	0.676
F	20 000	6.6/0.5	0.231
G	20 000	88/6.6	0.143
Н	4000	6.6/0.5	1.513
Ι	2000	6.6/0.5	1.563

Table 2: Case Studies

The 2-FAL contents were measured during the routine maintenance of the transformers.

3.1. Degree of Polymerization

In order to determine the accuracy of the formulae presented by the authors in [15] - [19] and the proposed formula in the current work, the DP for the studied cases are evaluated and tabulated as a shown in Table 3 below. Stebbins [18] results are observed to yield a significantly protruding DP values compared to all the other methods.

Table 3: DP of studied transformers using furan compounds (2FAL)

Case	2FAL	Chend ong [15]	De Pablo [16]	Dong [17]	Stebbi ns [18]	Chao hui [19]	Prop osed
А	1,778	360	454	347	480	318	393
В	2,377	324	396	319	454	275	351
С	3	295	349	297	433	240	322
D	1,601	373	474	357	489	334	405
Е	0,676	480	622	440	565	464	512
F	0,231	613	731	543	660	626	648
G	0,143	673	757	589	703	699	688
Н	1,513	380	485	363	494	343	411
Ι	1,563	376	479	360	491	338	408

These DP values are a measure of the realistic aging of the cellulose insulation, which governs the transformer's service lifetime. And so, it is possible to evaluate the service lifetime of a transformer and make comparison with real life by means of furan concentration within the oil. The latter improves the assessment of the reliability of service transformers.

3.2. Transformer Service Lifetime

Further to previous sub-section, the remaining service lifetime of the studied cases is determined using the DP results as presented in Table 4 for all models.

Table 4: Remaining service lifetime estimation

Case	2FAL	Chen dong [15]	De Pablo [16]	Dong [17]	Stebb ins [18]	Chao hui [19]	Prop osed
Α	1,778	22,90	18,16	23,64	17,02	25,41	21,12
В	2,377	25,06	20,97	25,35	18,15	28,44	23,43

Case	2FAL	Chen dong [15]	De Pablo [16]	Dong [17]	Stebb ins [18]	Chao hui [19]	Prop osed
С	3	26,97	23,53	26,84	19,10	31,25	25,18
D	1,601	22,17	17,25	23,05	16,62	24,42	20,49
Е	0,676	17,00	11,70	18,78	13,65	17,68	15,66
F	0,231	11,98	8,38	14,47	10,46	11,55	10,84
G	0,143	10,08	7,65	12,80	9,18	9,31	9,62
Н	1,513	21,79	16,78	22,74	16,41	23,90	20,17
Ι	1,563	22,01	17,05	22,92	16,53	24,20	20,35

The relationship between the DP and the service lifetime is illustrated by Figure 3 below.



Figure 3: Correlation between the DCI and Furans (2FAL)

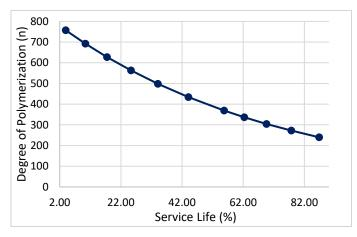


Figure 4: Correlation between the DP and %Service lifetime

It can be observed that as the transformer life is service is longer, the DP decreases. In Table 5, the percentage of the service lifetime for all cases is presented.

Table 5: Percentage of transformer service lifetime

Case	2FAL	Chend ong [15]	De Pablo [16]	Dong [17]	Stebb ins [18]	Chao hui [19]	Prop osed
А	1,778	57,58	40,90	60,18	36,89	66,42	51,32
В	2,377	65,18	50,79	66,21	40,87	77,09	59,46
С	3	71,92	59,81	71,44	44,22	86,95	65,61

Case	2FAL	Chend ong [15]	De Pablo [16]	Dong [17]	Stebb ins [18]	Chao hui [19]	Prop osed
D	1,601	55,02	37,70	58,12	35,51	62,93	49,10
E	0,676	36,83	18,18	43,10	25,03	39,23	32,13
F	0,231	19,16	6,50	27,93	13,81	17,65	15,15
G	0,143	12,48	3,94	22,07	9,31	9,77	10,88
Н	1,513	53,67	36,06	57,03	34,77	61,11	47,98
Ι	1,563	54,44	37,00	57,66	35,19	62,15	48,62

The percentage of service lifetime is observed to correlate with the data presented in Table 4. The correlation between the DP and the percentage service lifetime is illustrated by Figure 4.

It is observed that the DP decreases with respect to the aging of the transformer.

3.3. Practical Results

In this subsection, the values of the measured DP and 2FAL of the nine studied transformers that operate in various DSPV systems are presented in Table 6.

Case	2FAL	Measured DP	Service Life	% Service Lifetime
А	1,778	389	21,30	51,96
В	2,377	352	23,35	59,16
С	3	322	25,20	65,67
D	1,601	404	20,56	49,35
Е	0,676	515	15,57	31,78
F	0,231	641	11,08	15,99
G	0,143	694	9,46	10,29
Н	1,513	412	20,15	47,92
Ι	1,563	411	20,20	48,10

Table 6: Percentage of service lifetime

3.4. Results comparison

The error of estimation for DP, service lifetime and percentage service lifetime against the measured results are presented in this subsection for the studied DSPV transformers. In Table 7, it can be observed that the proposed formula gives an accurate estimation of the DP in comparison to the other models across all nine cases.

Table 7: Err	or of estimation:	DP
--------------	-------------------	----

Case	Chend ong [15]	De Pablo [16]	Dong [17]	Stebbi ns [18]	Chaohui [19]	Propos ed
А	7,5%	16,6%	10,8%	23,2%	18,2%	0,88%
В	8,0%	12,3%	9,3%	28,9%	22,0%	0,42%
С	8,3%	8,5%	7,7%	34,6%	25,5%	0,09%
D	7,6%	17,5%	11,4%	21,2%	17,2%	0,36%
Е	6,8%	20,8%	14,5%	9,8%	9,8%	0,48%
F	4,3%	14,1%	15,3%	3,1%	2,3%	1,17%
G	3,0%	9,2%	15,1%	1,4%	0,7%	0,81%
Н	7,7%	17,9%	11,9%	20,0%	16,7%	0,09%
Ι	8,4%	16,6%	12,4%	19,6%	17,7%	0,72%

It is observed that the proposed formula produces accurate estimates with an approximation not exceeding 1% from the www.astesj.com measured DP. As a result, it is evident that the proposed formula achieves a higher accuracy. In Table 8, the error of estimation of the calculated and measured results of the service lifetime is presented.

Table 8: Error of estimation: Service Life

Case	Chendo ng [15]	De Pablo [16]	Dong [17]	Stebbin s [18]	Chaoh ui [19]	Propos ed
А	7,5%	14,7%	11,0%	20,1%	19,3%	0,85%
В	7,3%	10,2%	8,6%	22,3%	21,8%	0,37%
С	7,0%	6,6%	6,5%	24,2%	24,0%	0,07%
D	7,8%	16,1%	12,1%	19,1%	18,8%	0,35%
Е	9,2%	24,8%	20,7%	12,3%	13,6%	0,64%
F	8,1%	24,4%	30,6%	5,6%	4,3%	2,16%
G	6,6%	19,1%	35,4%	2,9%	1,6%	1,77%
Н	8,1%	16,7%	12,9%	18,5%	18,6%	0,09%
Ι	8,9%	15,6%	13,5%	18,2%	19,8%	0,74%

It is observed that the proposed formula produce accurate estimates with an approximation not exceeding 2.2% from the measured service lifetime.

Table 9: Error of estimation: % of transformer service life

Case	Chendo ng [15]	De Pablo [16]	Dong [17]	Stebbin s [18]	Chaoh ui [19]	Propos ed
А	10,8%	21,3%	15,8%	29,0%	27,8%	1,22%
В	10,2%	14,2%	11,9%	30,9%	30,3%	0,51%
С	9,5%	8,9%	8,8%	32,7%	32,4%	0,10%
D	11,5%	23,6%	17,8%	28,1%	27,5%	0,52%
Е	15,9%	42,8%	35,6%	21,2%	23,4%	1,10%
F	19,8%	59,4%	74,7%	13,7%	10,4%	5,27%
G	21,3%	61,7%	114,5%	9,5%	5,1%	5,71%
Н	12,0%	24,8%	19,0%	27,4%	27,5%	0,13%
Ι	13,2%	23,1%	19,9%	26,8%	29,2%	1,09%

It is observed that the proposed formula produce accurate estimates with an approximation not exceeding 5.8% from the measured percentage service lifetime.

At large, the overall assessment of the proposed formula presented in this work presented the highest precision in the estimation of the DP of the cellulose insulation in comparison to the other 5 models.

4. Conclusion

The knowledge of the transformer service lifetime and the specific point in time that is suitable to replace transformers is critical for utility owners. These determinations are dependent upon the condition of the cellulose and liquid insulation. In practical terms, knowledge on the condition of insulation is crucial to undertake adequate life cycle and reliability management of transformers in the facility. In the transformer industry, the physical chemistry of oil is prevalent in the evaluation of the transformer life cycle considering that oil samples can easily be extracted at site to the laboratory for analysis. In the current work, an extension of the author's previous work [14], a novel approach for estimating the service lifetime of transformers within DSPV Systems in South Africa was introduced. This experiential form has been derived by extensive experimental trials. The proposed approach was initially employed to evaluate the DP of cellulose insulation based on measured 2-FAL contents (in ppm) of 9 case scenarios. The calculated DP was then used to evaluate the service lifetime of these units. In efforts to authenticate the proposed approach, a comparative study was conducted against 5 other models. Finally, the proposed approach was compared with the results of the measured DP. It was observed that the proposed approach produce accurate estimates with an approximation not exceeding 1% and 2.2% from the measured DP and service lifetime respectively.

In future work, the authors will test the proposed formula with other different transformers. Further, the authors will carry out work related to the reliability analysis of DPSV transformers based upon their operating hours in service by apply the Weibull distribution technique and support vector machine to classify their reliability.

Conflict of Interest

The authors declare no conflict of interest.

References

- P. Mann, "Determination of transformer life expectancy," in Electrical Engineering, 82 (8), 512-514, 1963, doi: 10.1109/EE.1963.6540988.
- [2] D. Martin, Y. Cui, T. Saha, N. Lelekakis and J. Wijaya, "Life estimation techniques for transformer insulation," 2013 Australasian Universities Power Engineering Conference (AUPEC), Hobart, TAS, 1-6, 2013, doi: 10.1109/AUPEC.2013.6725457.
- [3] T. A. Prevost and T. V. Oommen, "Cellulose insulation in oil-filled power transformers: Part I - history and development," in IEEE Electrical Insulation Magazine, 22 (1), 28-35, 2006, doi: 10.1109/MEI.2006.1618969.
- [4] B. A. Thango, J. A. Jordaan and A. F. nnachi, "Stray Gassing of Transformer Oil in Distributed Solar Photovoltaic (DSPV) Systems," 2020 6th IEEE International Energy Conference (ENERGYCon), Gammarth, Tunis, Tunisia, 484-488, 2020, doi: 10.1109/ENERGYCon48941.2020.9236522.
- [5] L. Cheim, D. Platts, T. Prevost and S. Xu, "Furan analysis for liquid power transformers," in IEEE Electrical Insulation Magazine, 28 (2), no. 2, 8-21, 2012, doi: 10.1109/MEI.2012.6159177.
- [6] J. R. Sans, K. M. Bilgin and J. J. Kelly, "Large-scale survey of furanic compounds in operating transformers and implications for estimating service life," Conference Record of the 1998 IEEE International Symposium on Electrical Insulation (Cat. No.98CH36239), Arlington, VA, USA, 2, 543-553, 1998 doi: 10.1109/ELINSL.1998.694852.
- [7] M. T. Imani, K. Homeier, P. Werle and G. Dräger, "How Far are Furan Compounds Reliable Indicators for Thermal Aging of Oil Impregnated Cellulose Insulation?," 2018 IEEE Conference on Electrical Insulation and Dielectric Phenomena (CEIDP), Cancun, 438-441, 2018 doi: 10.1109/CEIDP.2018.8544859.
- [8] C. Zhang and J. M. K. Macalpine, "Furfural Concentration in Transformer Oil as an Indicator of Paper Ageing, Part 1: A Review," 2006 IEEE PES Power Systems Conference and Exposition, Atlanta, GA, 1088-1091, 2006, doi: 10.1109/PSCE.2006.296461.
- [9] G. Xia and G. Wu, "Study on the impact of initial moisture contents on ageing characteristics of transformer oil-paper insulation," 2016 IEEE International Conference on High Voltage Engineering and Application (ICHVE), Chengdu, 1-4, 2016, doi: 10.1109/ICHVE.2016.7800632.
- [10] D. Suksawat, K. Atthaphotpong, K. Takboontam, K. Satirapattanakiat, C. Raphephat and N. Pattanadech, "Furan Analysis of Oil Impregnated Paper Aged by Chemical Stress," 2020 8th International Conference on Condition Monitoring and Diagnosis (CMD), Phuket, 422-425, 2020, doi: 10.1109/CMD48350.2020.9287264.
- [11] A. Akshatha, R. Kumar A, S. Rajan J and H. Ramachandra, "Studies on chemical and dielectric phenomena in paper - oil insulation due to sulphur

compounds in mineral oil," 2014 IEEE Electrical Insulation Conference (EIC), Philadelphia, PA, 281-285, 2014, doi: 10.1109/EIC.2014.6869392.

- [12] "IEEE Guide for Evaluation and Reconditioning of Liquid Immersed Power Transformers," in IEEE Std C57.140-2017 (Revision of IEEE Std. C57.140-2006), 1-88, 2017, doi: 10.1109/IEEESTD.2017.8106924.
- [13] "IEEE Standard Test Procedure for Thermal Evaluation of Insulation Systems for Liquid-Immersed Distribution and Power Transformers," in IEEE Std C57.100-2011 (Revision of IEEE Std C57.100-1999), 1-37, 2012, doi: 10.1109/IEEESTD.2012.6143968.
- [14] B. A. Thango, J. A. Jordaan and A. F. Nnachi, "Service Life Estimation of Photovoltaic Plant Transformers Under Non-Linear Loads," 2020 IEEE PES/IAS PowerAfrica, Nairobi, Kenya, 1-5, 2020, doi: 10.1109/PowerAfrica49420.2020.9219912.
- [15] X. Chendong, Monitoring Paper Insulation Ageing by measuring Furfural Contents in Oil, 7th International Symposium on High Voltage Engineering, 26 - 30, 1991.
- [16] A. De Pablo, Interpretation of Furanic Compounds Analysis Degradation Models, CIGRE WG D1.01.03, former WG 15-01, Task Force 03, 1997.
- [17] M. Dong, Z. Yan and G. J. Zhang, "Comprehensive diagnostic and aging assessment method of solid insulation in transformer," 2003 Annual Report Conference on Electrical Insulation and Dielectric Phenomena, Albuquerque, NM, USA, 137-140, 2003, doi: 10.1109/CEIDP.2003.1254813.
- [18] R. D. Stebbins, D. S. Myers and A. B. Shkolnik, "Furanic compounds in dielectric liquid samples: review and update of diagnostic interpretation and estimation of insulation ageing," Proceedings of the 7th International Conference on Properties and Applications of Dielectric Materials (Cat. No.03CH37417), Nagoya, Japan, **3**, 921-926, 2003, doi: 10.1109/ICPADM.2003.1218572.
- [19] C. Lin et al., "The Aging Diagnosis of Solid Insulation for Oil-Immersed Power Transformers and Its Remaining Life Prediction", 2010 Asia-Pacific Power and Energy Engineering Conference, DOI:10.1109/APPEEC.2010.5449486.
- [20] M. K. Pradhan and T. S. Ramu, "On the estimation of elapsed life of oilimmersed power transformers," in IEEE Transactions on Power Delivery, 20 (3), 1962-1969, 2005, doi: 10.1109/TPWRD.2005.848663.
- [21] WG. D1.01, "Furanic Compounds for diagnosis", cigré, Electra, 4, 2012, doi: ELT_261_06-furanic-compounds-for-diagnosis.
- [22] R. A. Abd El-Aal, K. Helal, A. M. M. Hassan and S. S. Dessouky, "Prediction of Transformers Conditions and Lifetime Using Furan Compounds Analysis," in IEEE Access, 7, 102264-102273, 2019, doi: 10.1109/ACCESS.2019.2931422.
- [23] H. Shertukde, Distributed Photovoltaic (DPV)-Grid Transformer Applications, CRC Press, 2017, doi: Distributed-Photovoltaic-Grid-Transformers/Shertukde/p/book/9781138073845.